°: radware

INVESTOR PRESENTATION

Q2 2018

August 2018

Safe Harbor

Disclaimer

This presentation may contain forward-looking information with respect to plans, projections, or future performance of Radware and its subsidiaries, the occurrence of which involves certain risks and uncertainties, including, but not limited to, general business conditions, changes in product demand, product development, profitability and other risks detailed in Radware's reports filed from time to time with the Securities and Exchange Commission, including Radware's annual report on Form 20-F. Radware disclaims any duty to update such forward looking statements.

Is a worldwide leader in **APPLICATION SECURITY & DELIVERY** Across Datacenter and Cloud

	act of digital
	act of digital sformation
U man	
A ter	
	Output schwarzen wersonn Daily active users Same and the same and

CLOUD MIGRATION

New delivery models require new capabilities

DATACETNER COMPLEXITY

Virtualization, private/hybrid cloud, multiple vendors

Rapid changes require agility

USER EXPERIENCE FOCUS

Expectations for flawless availability

Anytime, Everywhere

Current state of cyber attacks



INTENSIFYING THREATS

Attackers sophistication + Attack tools availability + platforms variety Increasing attack complexity and size

SKILL

SHORTAGE

Scarce security expertise Need for automation and fully managed services

WIDENING THREATS

Attack motivation variety + Attacked industry diversity Increasing attack frequency and abundance



Current state of cyber attacks

INTENSIFYING THREATS 24% of organizations

report being under cyber attacks daily or weekly

SKILL SHORTAGE

DDoS attacks.

Only **33%** of security

officers feel confident they

can mitigate application-layer

WIDENING THREATS 45% of organizations

experienced a data breach over the past year

50% feel confident they

can protect against networklayer DDoS attacks

Our Mission: Securing The Digital User Experience

For every business model.

Through continued innovation. With a comprehensive offering.

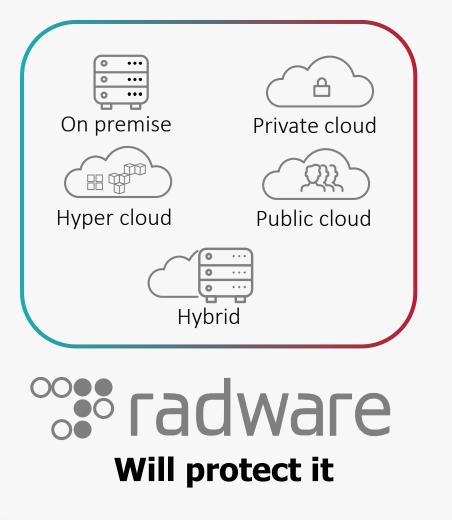
EVERNOVATION CONTRACTOR OF CONTACTOR O

Everywhere



Solutions Architecture

Wherever it is located



From Physical Appliances on Perpetual License



To **Physical** or **Virtual Appliances**, on premise, cloud and Hybrid

EFFECTIVE Continued Innovation TECHNOLOGY

Effective

Comprehensive Secured Delivery

Advanced automation

for attack life-cycle management and mitigation of unknown attacks

Behavioral-based detection

Using big data analytics and machine learning

Synchronized messaging

11

to improve detection and mitigation response and accuracy.

High performance

Device mitigation capacity of up to 400Gbps; SSL throughput of up to 40G

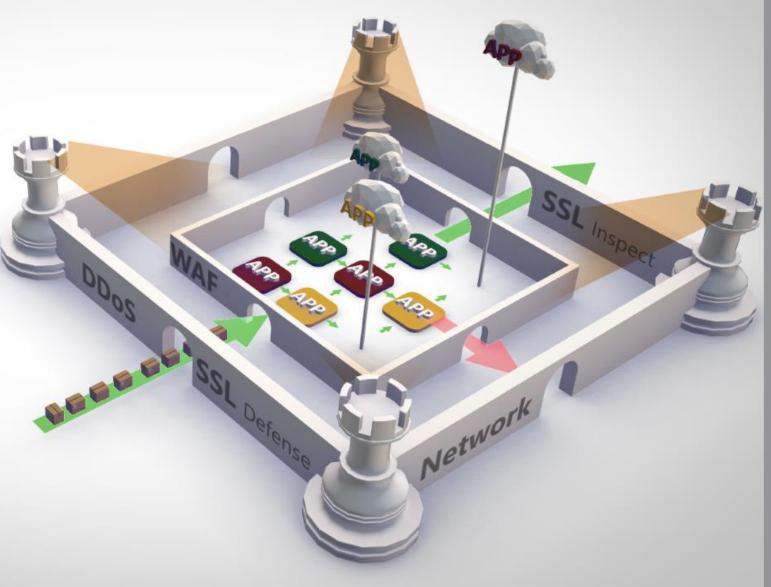
Comprehensive Secured Delivery

Solution management

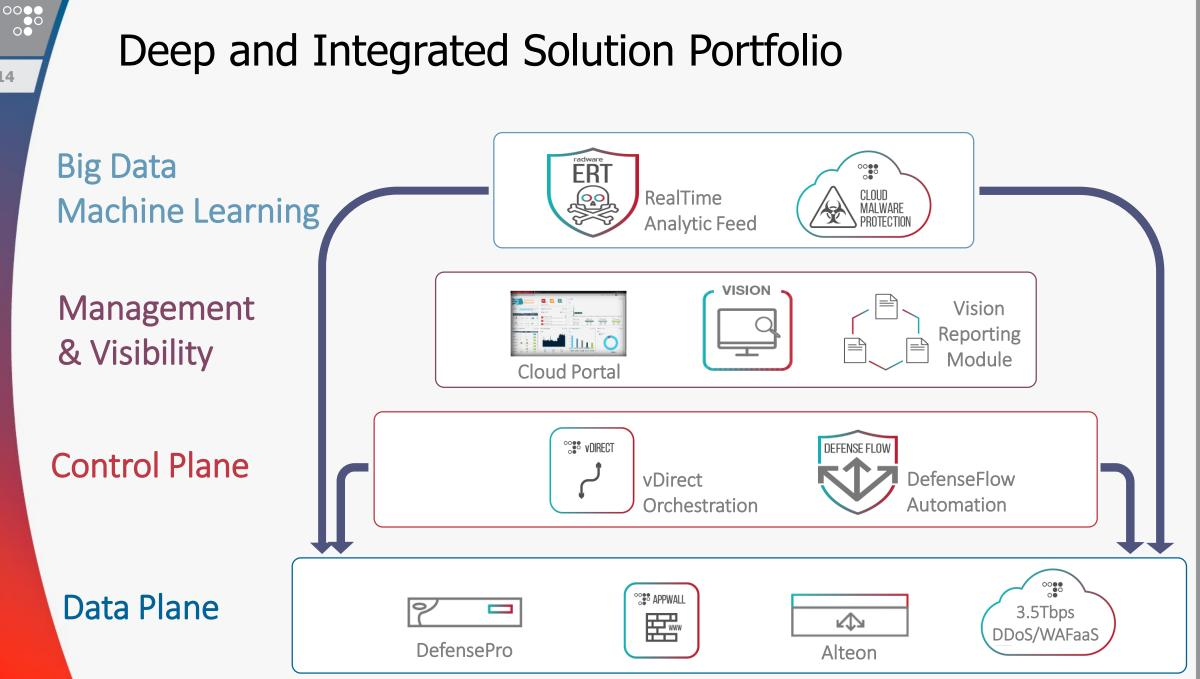
Fully managed cloud services catalog and cyber threat intelligence services

Cloud migration

Multi-cloud migration, hybrid deployments across data-centers, public and hyper-scale clouds



EASY Comprehensive offering SOLUTIONS



SUCCESS FACTORS What makes it work



Supporting Assets Leading Technology





Industry leading TECHNOLOGY PARTNERS



SAP I III

Supporting Assets Over 12,500 Customers



8 Of Top 12

World's Stock Exchanges



11 Of Top 20

World's Banks

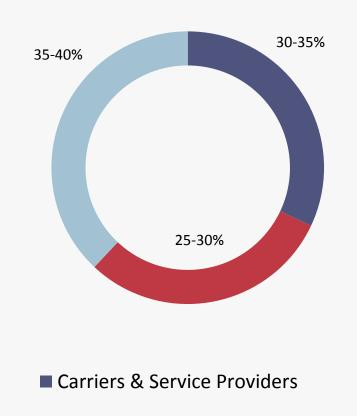


10 Of Top **10**

World Telecom Companies



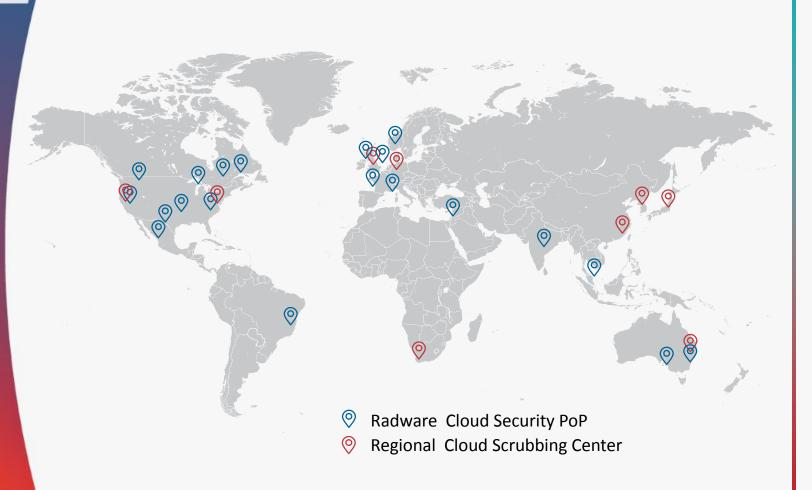
N. American Application Software Companies



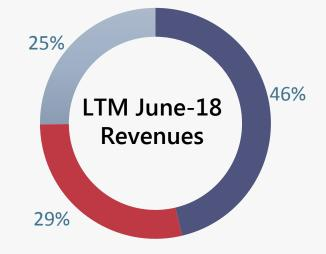
Banking, Finance & Government

Other

Supporting Assets Global Presence



OVER 3.5Tbps Of Global Mitigation Capacity



Americas
EMEA
APAC
BALANCED
Geographic Exposure



~1,000 Employees

35

Offices



Strategy

FINANCIALS Updated for Q2 2018

www.radware.com

SUMMARY Q2 2018

Revenues of **\$57.3M** up **12%**

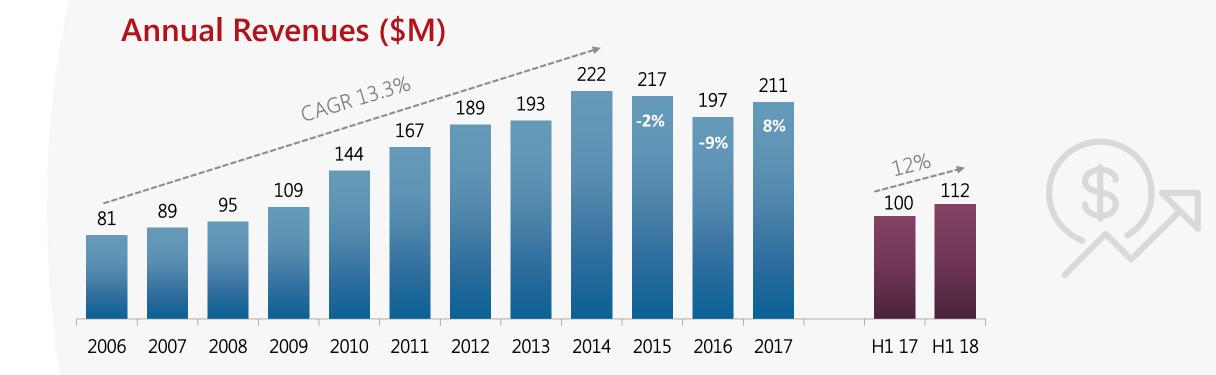
Book to bill significantly larger than 1 Total Deferred Revenues of \$153M up 14% **Cloud** and **Subscriptions** a Material part of the Business Model

Strong **Cash** Position

Financials

Back to Growth Post Business Model Transition

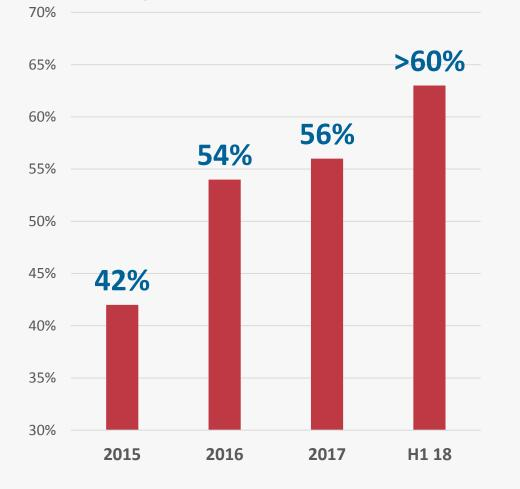
22



Shift to Subscriptions (1)

Recurring Revenues as % of Total

Business Mix Provides Us With **Visibility & Confidence** For Future Financial Performance





Radware's Recurring Revenues include support, cloud services and product Subscription



Shift to Subscriptions (2)

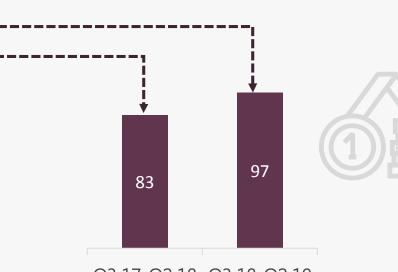
Total Deferred Revenues (\$M)

Sheet



Accounts Receivables (off balance sheet)

60-65% of Total Deferred Revenues is scheduled to be recognized as revenues within 12 months



Q3 17-Q2 18 Q3 18-Q2 19

Continuous Strong Cash Generation

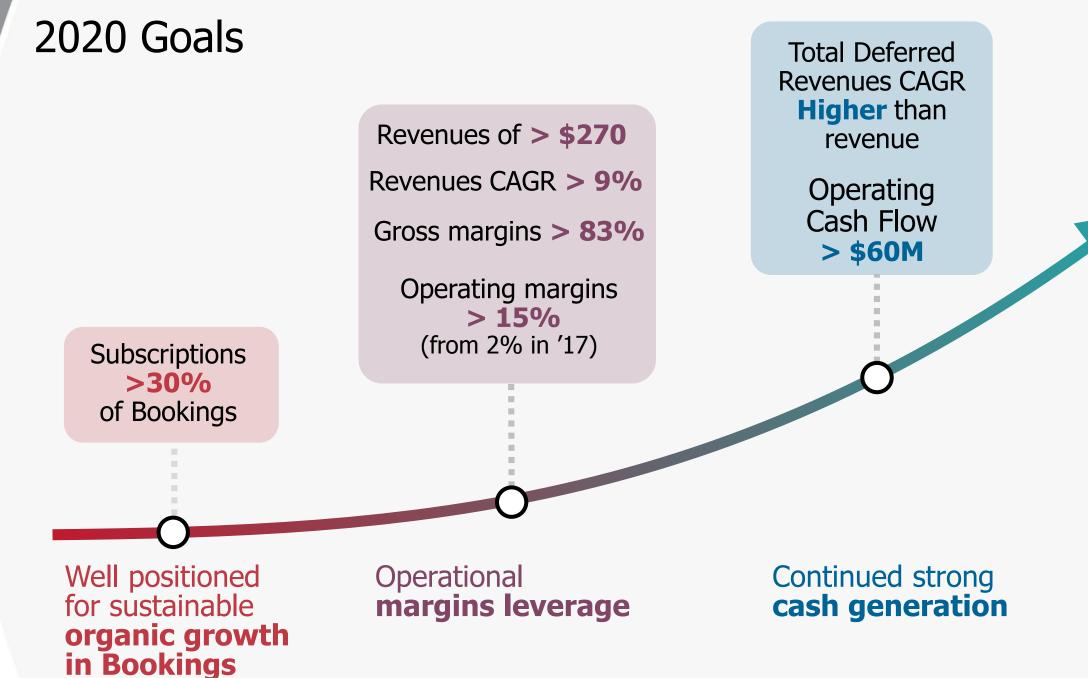
Cash Balance (\$M) 367 344 331 320 315 286 275

31.12.12 31.12.13 31.12.14 31.12.15 31.12.16 31.12.17 30.06.18

Readiness to Put Cash Balance to Work and Expand our business THROUGH ACQUISITIONS







Why Radware

- Fast growing, critical market
- Clear Vision and Strategy
- Leading attack mitigation technology, customers, partners
- Fast expanding subscription and cloud business
- Excellent visibility into 2018 and beyond
- Well positioned for continued long term growth

APPENDIX

and an instants build with this with the second

financials



Appendix

Integrated secured delivery solution: incoming traffic

DDOS & WAF

30

Behavioral big-data analytics and machine learning

SSL Defense

Mitigate encrypted threats

.....

Delivery Control

Load balancing and performance optimization

31

Integrated secured delivery solution: outgoing traffic

SSL Inspect

removes blind spots by enabling protection systems visibility into encrypted traffic

Cloud Malware ----Protection

detect and block malware channels by using Al and Machine Learning

Blocked Traffic

Outgoing traffic is blocked if it is found to be suspicious.

CLEAN

Outgoing

traffic

THANK YOU

Manage Members

°:seradware